

# Thermal Solution LED Steplight



The A<sup>+</sup> Group www.the-agroup.com.hk

# THE A+ GROUP •







• Suitable for the corridors and stairways in hotels, clubs, office and residential places.

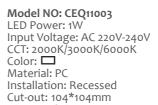













Diver: Built-in

F IP20 CE









Model NO: CEQ11005

LED Consumption: 1W
Input Voltage: AC 220V-240V
CCT: 2000K/4000K/6000K
Color: DC Material: PC Installation: Recessed Cut-out: Ø 104mm Diver: Built-in







Model NO: CEQ11009 LED Consumption: 1W Input Voltage: AC 220V-240V CCT: 2000K/4000K/6000K Color: 
Material: PC

Installation: Recessed Cut-out: With 86 box Diver: Built-in









Model NO: CEQ110011

LED Consumption: 1W
Input Voltage: AC 220V-240V
CCT: 2000K/4000K/6000K
Color: Material: PC

Installation: Recessed Cut-out: With 86 box Diver: Built-in









# THE A<sup>+</sup> GROUP



Model NO: CEQ110013
LED Consumption: 1W
Input Voltage: AC 220V-240V
CCT: 2000K/4000K/6000K
Color: 
Material: PC Installation: Recessed Cut-out: With 86 box Diver: Built-in











Model NO: CEQ110015
LED Consumption: 1W
Input Voltage: AC 220V-240V
CCT: 2000K/4000K/6000K
Color: □
Material: PC
Installation: Recessed Cut-out: With 86 box Diver: Built-in





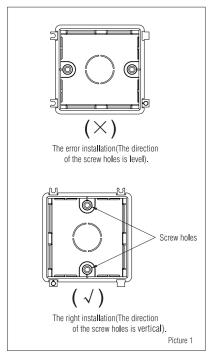




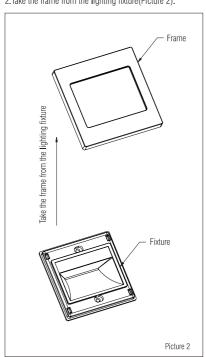


# Installation

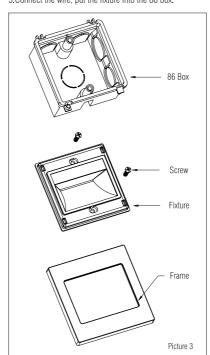
1.Install the 86 box on the wall, take a note on the screw holes installation direction(Picture 1).



2.Take the frame from the lighting fixture(Picture 2).



3.Connect the wire, put the fixture into the 86 box.







## **Web Site**

www.the-agroup.com.hk

## E-mail

info@the-agroup.com

## **Address**

Unit 7, 18/F., Metro Centre II, No. 21 Lam Hing Street, Kowloon Bay, Kowloon, Hong Kong

## **Editor**

Au Pui Man

We reserves all rights to make any changes to technical information's or data without notification, should there be any dispute the decision of The  $A^{+}$  Group shall be final.